

**Rental Guide** 



# Rental Equipment from McCann

- · Clean, well maintained equipment
- Recent models
- Delivered to your jobsite
- Wide selection

When you need extra machines, McCann will deliver clean, well maintained rental equipment right to your jobsite.

# Rent anything from concrete forms to construction equipment

At McCann we can help you match the right rental equipment to your specific project. Our equipment is low hour, well maintained, reliable and works the first time, every time. Our rental fleet contains brand names that you can depend on for consistent performance—CASE, Takeuchi, Sullair, Husqvarna, Wacker, Honda, plus many more.

# Clean, well maintained equipment

We take care of our rental equipment, so it's in top condition for you any time you need extra help on a job. Equipment inspections are conducted regularly, and maintenance is performed at intervals recommended by the equipment manufacturer. Repairs are always completed promptly, so you'll never be inconvenienced by unexpected downtime when you rent from McCann.



#### Recent models

Our equipment fleet is routinely updated. We rotate out older models, sell them in our used equipment fleet, and replace them with new equipment. Renting from McCann is the perfect opportunity to try out a model you're thinking of purchasing. Ask about our convenient rent to own options.

# Delivered to your jobsite

We can deliver any equipment you need right to your jobsite, along with your supplies. Or, if you'd rather, you can pick up your equipment at any of McCann's convenient locations.

You can depend on McCann for anything you need to help you complete your jobs on time.

# **CONSTRUCTION EQUIPMENT**

# **Skid Steer Loaders**





Model	Net HP	Operating Load	Weight
CASE 1825B	27 HP	885 lb	3,100 lb
CASE SR130	49 HP	1,300 lb	4,770 lb
CASE SR160	60 HP	1,600 lb	5,645 lb
CASE SR175	67 HP	1,750 lb	6,270 lb
CASE SV185	60 HP	1,850 lb	6,570 lb
CASE SR210	74 HP	2,100 lb	6,970 lb
CASE SR240	74 HP	2,400 lb	7,400 lb
CASE SR270 HF	90 HP	2,700 lb	8,117 lb
CASE SV280	74 HP	2,800 lb	8,000 lb
CASE SV340	90 HP	3 400 lb	9 100 lb

High Flow Hydraulic units available SR = Radial Lift

SV = Vertical Lift

Smooth or Tooth Buckets available

# **Compact Track Loaders**







Model	Net HP	Operating Load	Weight
Takeuchi TL8	67 HP	2,100 lb	8,345 lb
Takeuchi TL10	91 HP	2,403 lb	10,318 lb
Takeuchi TL12	108 HP	2,833 lb	11,618 lb
CASE TR270	74 HP	2,700 lb	8,270 lb
CASE TR310	74 HP	3,100 lb	8,800 lb
CASE TR340	90 HP	3,400 lb	10,000 lb
CASE TV370	74 HP	3,700 lb	9,630 lb
CASE TV450	90 HP	4.500 lb	10.610 lb

TR = Radial Lift TV = Vertical Lift

Smooth or Tooth Buckets available

### **Skid Steer Loader Attachments**







# **Description**

FRD/Kent Hydraulic Breaker FX45 (500 ft lb) FRD/Kent Hydraulic Breaker KF6 (1,000 ft lb) **Hydraulic Post Hole Auger Drive** Auger bits sizes: 9", 12", 18", 24", 36" Auger extensions sizes: 14", 24" 24" Hi-Flow Hydraulic Cold Planer 40" Hi-Flow Hydraulic Cold Planer 72" Harley Box Rake 76" Preparator 73" Grapple Bucket 1/2 yd Hydraulic Concrete Bucket 3/4 yd Hydraulic Concrete Bucket

**Pallet Fork** 72" Pick-Up Broom\*\* 84" Angle Broom<sup>™</sup>

Trencher (6" & 8" Cut)

\*Bits additional charge \*\*Bristle wear charged at \$125 per inch




# **CONSTRUCTION EQUIPMENT**

# **Excavators**







Model	Net HP		Weight		
Standard Excavators					
CASE CX130D	102 HP		29,100 lb		
CASE CX160D	112 HP		38,400 lb		
CASE CX210D	160 HP		48,900 lb		
CASE CX250D	177 HP		56,900 lb		
CASE CX300D	207 HP		67,200 lb		
CASE CX350D	268 HP		82,400 lb		
CASE CX490D	362 HP		109,300 lb		
Minimum Swing Exca	avators				
CASE CX145D MSR	102 HP		32,100 lb		
CASE CX245D MSR	160 HP		56,900 lb		
Model	Dig Depth	Arm Length	Net HP	Weight	

47' 9"

Long Reach Excavator
CASE CX250C/D LR

60' Ditching Bkt

# **Excavators with Hammer**



такеисні

26' 3"



177 HP

62,100 lb



Description	Net HP	Weight
Mini Excavators		
Takeuchi TB235 with 500 ft lb Hammer	28.8 HP	7,650 lb
Takeuchi TB260 with 500 ft lb Hammer	47.6 HP	12,180 lb
CASE CX80C with 1,000 ft lb Hammer	54 HP	18,938 lb
Standard Excavators		
CASE CX160D with 3,000 ft lb Hammer	120 HP	37,700 lb
CASE CX210D with 3,000 ft lb Hammer	160 HP	47,800 lb

# **Mini Excavators**





		CONSTRUCTION
Dig Depth	Net HP	Weight
7' 1"	15.15 HP	3,638 lb
8' 4"	21.3 HP	5,556 lb
9' 3"	23.1 HP	7,672 lb
11'	23.1 HP	8,554 lb
12' 10"	37.4 HP	11,312 lb
13' 7"	55.2 HP	16,200 lb
13' 9"	55.2 HP	18,800 lb
5' 9"	11.7 HP	2,370 lb
7' 10"	15 HP	3,902 lb
7' 10"	15 HP (Hybrid)	4,300 lb
9' 3"	24.4 HP	6,360 lb
11'	28.8 HP	7,500 lb
11' 4"	35.8 HP	8,570 lb
12'	38 HP	11,300 lb
12' 9"	47.6 HP	12,180 lb
15'	69.2 HP	18,630 lb
	7' 1" 8' 4" 9' 3" 11' 12' 10" 13' 7" 13' 9" 5' 9" 7' 10" 7' 10" 9' 3" 11' 11' 4" 12' 12' 9"	7' 1" 15.15 HP 8' 4" 21.3 HP 9' 3" 23.1 HP 11' 23.1 HP 12' 10" 37.4 HP 13' 7" 55.2 HP 13' 9" 55.2 HP 5' 9" 11.7 HP 7' 10" 15 HP 7' 10" 15 HP (Hybrid) 9' 3" 24.4 HP 11' 28.8 HP 11' 4" 35.8 HP 12' 38 HP 12' 9" 47.6 HP

# **CONSTRUCTION EQUIPMENT**

# **Excavator Attachments**





#### Description

CX130-CX210 Excavator bucket sizes (24", 36", 42" 48")
CX350 Excavtor bucket sizes (30", 36", 42", 48" 54", 66")
Plate Compactor for CX130, CX160, CX210 Excavator

FRD KF12 2,000ft/lb Hammer (CX130 Excavator)

FRD KF175QT 3,000ft/lb Hammer (CX160/CX210 Excavator)

FRD FX45/FX55 500 ft/lb Hammer Mini Exc 6500#-12,500#

FRD FX25 275 ft/lb Hammer Mini Exc 3,500#

FRD KF6 1000ft/lb Hammer Mini Exc 18,500#

FRD HP65 24" Vib Plate 18,500# Mini Exc

FRD HP35 Vib Plate 6,500#-12,500# Mini Exc

# **Wheel Loaders**









Model	Capacity	Net HP	Weight
CASE 21F	1 yd³	55 HP	10,913 lb
CASE 121F	1.4 yd³	60 HP	10,849 lb
CASE 221F	1.5 yd³	70 HP	12,547 lb
CASE 321F	1.7 yd³	70 HP	13,303 lb
CASE 521G	2.6 yd³	131 HP	22,855 lb
CASE 621G	2.7 yd³	162 HP	27,695 lb
CASE 721G	3.5 yd³	179 HP	31,510 lb
CASE 821G	4.4 yd³	205 HP	38,847 lb
CASE 921G	4.7 yd³	225 HP	43,777 lb
<b>CASE 1021G</b>	4.75 yd³	296 HP	53,791 lb
<b>CASE 1121G</b>	6.25 yd³	320 HP	59,578 lb
Takeuchi TW40	0.66 yd³	39.4 HP	7,275 lb
Takeuchi TW65	1.05 yd³	73 HP	11,354 lb
Takeuchi TW80	1.3 yd³	73 HP	12,700 lb

# **Loader Backhoes**





Model	Dig Depth	Net HP	Weight
CASE 580SN—4WD Ext-Hoe	18' 6"	92 HP	16,239 lb
CASE 590SN—4WD Ext-Hoe	20'	108 HP	20,458 lb

# **Loader Backhoe Attachments**





# **Description**

Extra Backhoe Bucket – 12", 18", 24", 36" FRD/Kent F9 – 1,200 ft lb Hammer Forks

# **Crawler Dozers**





Model	Net HP	Weight
CASE 650M	80.5 HP	17,550 lb
CASE 750M	92 HP	20,140 lb
CASE 850M	112 HP	21,560 lb
CASE 1150M	127 HP	31,134 lb

# **COMPACTION EQUIPMENT**

# **Vibratory Rollers**



Model	Weight
Wacker RD12A	2,498 lb
CASE DV23	4,950 lb
CASE DV26	5,423 lb
CASE DV36	8,245 lb
CASE SV208	15,741 lb
CASE SV208PD	15,741 lb
CASE SV212	25,386 lb
CASE SV216PD	25,386 lb
All Vibratory Rollers Open	ROPS





#### **Drum Description**

35" Smooth Double Drum 39.5" Smooth Double Drum 47" Smooth Double Drum 51" Smooth Double Drum 66" Smooth Single Drum 66" Padfoot Single Drum 87" Smooth Single Drum 87" Padfoot Single Drum

# **Light Compaction**



Model	Weight	Description
Trench Rollers Wacker RT 82-SC2	3,300 lb	32" Padfoot, remote control
Rammers Wacker BS 60-2i	145 lb	11" x 13" Shoe
Plate Compactors		
Wacker WP 1550AW	190 lb	19.5" Plate with water tank
Wacker WP 1540A	185 lb	15.5" Plate
Wacker WP 1550A	190 lb	19.5" Plate
Gas Reversible Vibroplate	s	
Wacker BPU 3050A	366 lb	19.7" Plate
Wacker Diesel DPU5545	886 lb	23.5" Plate
Wacker Diesel DP6555HE	988 lb	28" Plate

# LIGHT EQUIPMENT

# **Portable Air Compressors & Tools**



# **Description**

Sullair 185 CFM Diesel Portable Air Compressor Sullair 375 CFM Diesel Portable Air Compressor Sullair 15 lb Chipping Hammer Sullair 30 lb Paving Breaker or Clay Digger Sullair 35 lb Paving Breaker

Sullair 60 lb Paving Breaker Sullair 90 lb Paving Breaker Sullair Utility Air Drill (MRD9) Multicoupler (Manifold)



# **Material Handling**



#### **Description**

6 ft3 Wheelbarrow

Sterling Georgia Buggy

Gar-Bro 1 yd3 Concrete Bucket w/ Chute Gar-Bro 2 yd3 Concrete Bucket w/ Chute 20' Electric Utility Conveyor



# Sandblasting





# **Description**

Schmidt 300 lb Sandblast Package\* Schmidt 600 lb Sandblast Package\* 50' Sandblast Hose (if more needed)

\*Sandblast Package includes air fed hood, filter & 25' hose

# Floor Grinders, Scabblers, & Scarifiers







# **Description**

Husqvarna PG820 Floor Grinder (480V 3 phase version)

Husqvarna PG450 Floor Grinder (110V 20 amp version)

Husqvarna PG400 Gas Floor Grinder

Husqvarna PG280 Floor Grinder (110V 20 amp version)

Husqvarna S26 Dust Extractor (120V 258 CFM)

DC5500 Vacuum (480V 3 phase. 350 CFM, available only with PG820)

DC3000 Vacuum (120V 350 CFM, use with PG280 & PG450)

Edco 8" Electric (220V) Scarifier

Edco 8" Gas Scarifier

Edco 8" Steel Cage

Edco 8" Carbide Cage

220V Extension Cord

**Macdonald U3 Floor Scabbler** 

#### **Husqvarna Diamonds Available for Sale**

### APPLICATION GUIDE—REMOVAL Material

**Porous Ceramic Glues Plastic-like Ceramic Glues** Vinyl Glues\* Paint & Thin Epoxy (<2 mm) Thick Epoxy (15 - 40 mm)

	1400 SERIES						600 SERIES	
PCD	G1410	G1420	G1440	G1470	G1480	G620	G640	G670
•	_	_	_	•	•	_	_	•
•	_	0	•	_	_	0	•	_
_	0	•	•	0	0	•	•	0
_	0	•	•	0	•	•	•	0
•	0	0	•	0	_	0	•	0

### APPLICATION GUIDE—GRINDING Material

**Rain-Damaged Concrete** Concrete, Soft Concrete, Medium Hard Concrete, Hard Semi-polished Concrete

			1400 SERIES	3			<b>600 SERIES</b>	
PCD	G1410	G1420	G1440	G1470	G1480	G620	G640	G670
0	_	_	_	•	•	_	0	•
0	_	_	_	•	•	_	•	•
_	_	0	•	_	_	_	•	0
_	•	•	0	0	_	•	0	_
	•	0	_	_	_	0		_

# **HARDNESS SCALE**



<sup>●=</sup> Optimal = Good O= Acceptable -= Not recommended

<sup>\*</sup>The advised tooling for this application depends on the type of concrete under the material being removed. Husqvarna recommends starting with a harder bond (G1470), and moving to a softer bond if productivity is not satisfactory.

# **Pneumatic Slab Edge Concrete Drilling Equipment**







#### Model

EZ Drill 110B On-Grade Single EZ Drill 210B-2 SRA Slab Rider

Other Items Available Air Hose <sup>3</sup>/<sub>4</sub>" – 2" Drill bits

### **Description**

%" – 2" hole up to 36" deep. Fits in 36" space 2 drills, %" – 2 ½" hole, 18" deep. Fits in 4' space

# **Earth Auger Equipment**



#### Description

2 Man Earth Auger Head 8" Auger Bit 12" Auger Bit Extensions also available 12", 24", 36"

#### **Fans**



Description

30" Pedestal Fan 36" Industrial Fan

#### **Mixers**



### **Description**

6 ft<sup>3</sup> Concrete Mixer

9 ft<sup>3</sup> Concrete Mixer

1 Bag Electric Concrete Mixer

2 Bag Mortar Mixer

3 Bag Mortar Mixer

TEREX MCCALAC

# **Concrete Placing Equipment**



# Description

16 ft³ Ride-On Power Buggy
16 ft³ Ride-On Buggy w/Tracks
Terex / PT200 2WD 1 yd Dumper
Mecalac TA2SH 4WD 1.3 yd Swivel Dumper
Mecalac TA3H 4WD 2 yd Dumper
Crete-Rod 1yd Dumper
110V Concrete Vibrator (Head & Shaft additional cost)
110V Concrete Vibrator w/Head & Shaft
Backpack Vibrator w/Head & Shaft



# **Portable Lighting**



### **Description**

Terex 4,000 W Towable Light Tower w/ 6 kW Genset Bulldog 2 Light Tripod Light

#### **Pressure Washers**



### Description

2500 PSI Cold Water—Gas Operated

# **Concrete & Masonry Saws**



# **Husqvarna**

Blade







Description	Net HP	Weight	Сар.	Depth
Husqvarna Soff-Cut 150	4.3 HP	87 lb	6"	1.18"
Husqvarna Soff-Cut 2500	11 HP	347 lb	10"	1.5"
Husqvarna Soff-Cut 4000	20 HP	420 lb	13.5"	3"
Husqvarna Soff-Cut 4200	23 HP	488 lb	13.5"	3"
14" Cut-off Gas/Elec Saw	5 HP	21.6 lb	14"	5"
Husqvarna Walksaw	13 HP	424 lb	20"	7.5"
Husqvarna Self-Propelled Gas Saw	26 HP	325 lb	26"	10.5"
Husqvarna Self-Propelled Diesel Saw	70 HP	1,892 lb	36"	10.5"
Husqvarna Electric Tile Saw	1.5 HP	109 lb	10"	2.75"
Husqvarna Gas Masonry Saw	5.5 HP	332 lb	14"	5"
Husqvarna K760 Cut-n-Break Gas/Electric Saw	5 HP	23.3 lb	9"	16"
9" Cut-n-Break Blade (Set of 2)	_	_	_	_
Husqvarna K3000 Wet Electric Handheld Saw	_	17.4 lb	14"	5"
Husqvarna Coring Machine w/Vacuum Pad	_	51 lb	10"	_
Hydraulic Concrete Chainsaw	11.5 HP	31 lb	20"	20"
20" Diamond Chain - concrete or ductile	_	_	_	_
Multi-Flow Hydraulic Power Pack	_	_	_	_
Flow Valve Adaptor Kit	_	_	_	_
25' Hydraulic Hose Set	_	_	_	_

# **Pumps & Accessories**





# **Portable Generators**





## Description

Wacker 2" Trash Pump Wacker 3" Trash Pump 2" Electric Submersible 1 HP Pump 2" x 20' Suction Hose w/Strainer 2" x 50' Discharge Hose

3" x 20' Suction Hose w/Strainer

3" x 50' Discharge Hose



# Description

Honda 3,000 Watt Honda 4,000 Watt Honda 5,000 Watt Honda 6,500 Watt

# **Trash Chutes**



# Description

30" Diameter, 4' Section 30" Diameter Top Hopper, 4' Section 30" Diameter Door Section, 4' Section

# **Portable Heaters**




# Description

110,000 BTU Fuel Oil Heater 150,000 BTU Fuel Oil Heater 350,000 BTU Fuel Oil Heater 600,000 BTU Fuel Oil Heater 250,000 BTU Propane Heater

# **Electric Power Tools**





### Description

1/2" Hammer Drill

%" Rotary Hammer

1 - 1/2" Rotary Hammer

**SDS-Max Demo Hammer** 

Electric 60 lb Breaker

2" Rotary Hammer

9" Right Angle Grinder

Mini-Grinder

Porter Cable H.D. 1/2" Mixing Drill

110V Extension Cord

# **Leveling / Surveying Equipment**







# **Description**

Rotating Laser Level w/ Sensor Tripod w/ Extension Legs 14' 1/8" Story Pole

14' 1/10" Story Pole

# **DEMOLITION EQUIPMENT**

# **Demolition Robots**





#### **Description**

Husqvarna DXR140 Demolition Robot

Husqvarna DCR100 Crusher for DXR140

Husqvarna MG100 Grapple for DXR140

Husqvarna SB152 Hydraulic Breaker for DXR140

12" Narrow Ditching Bucket

20" Standard Tooth Bucket

30" Ditching Bucket

# **CONCRETE EQUIPMENT**

# **Concrete Forming Equipment**





### Description

Jahn "A" Bracket
Jahn "C" Bracket
Hair Pins
1/4" Rod Clamp (Cat Head)
18" Adjustable Curb Clamp
Jahn Scaffold Jacks (A-89)

Scaffold Bracket (A-90) C-49 Bridge Overhang Brackets Turnbuckles Column Clamps—\$20/mo Symons Steel-Ply Forms - 4', 6', 8', 9'

Call Addison Location For Pricing, Availability & Other Sizes (630) 627-0000

# **Concrete Stamping Equipment**





#### Description

# **Butterfield Color Concrete Stamp Sets**

Orchard Stone, Fieldstone, Cobblestone, Ashlar Slate, Majestic Ashlar, & More!

Call or stop in to see samples & selection available

McCann offers Butterfield Color Release & Sealer for your stamping work!

# **Concrete Finishing Equipment**











#### Description

Wet Screed Power Unit Only
8' Wet Screed Bar
12' Wet Screed Bar
16' Wet Screed Bar Single / Dual Mount
Morrison Truss Screed 10' Base Section 9 HP Engine
Morrison Truss Screed 10' Sub-Section
Morrison Truss Screed 5' Sub-Section
Morrison Truss Screed 2½' Sub-Section
Morrison Truss Screed End Handle & Winch Set
Hydraulic Winch Set for Truss Screed
36" 4-Blade Power Trowel
48" 4-Blade Power Trowel
Float Blades—Set of 4
Allen MP215 (72" Path) Riding Trowel
Husqvarna CRT37V (96" Path) Mechanical Riding Trowel
Allen MP315 Pro Series (96" Path) Riding Trowel


Husqvarna CRT37V (96" Path) Mechanical Riding Trow Allen MP315 Pro Series (96" Path) Riding Trowel Husqvarna CRT48 (96" Path) Hydraulic Riding Trowel Lifting Bridle for Riding Trowels Dolly Jack Sets—Trowel Transporter Float Pans For Riding Trowels—Set of 2 6' x 25' Insulated Concrete Blanket (1 – 19) Each 6' x 25' Insulated Concrete Blanket (20 – 99) Each 6' x 25' Insulated Concrete Blanket (100+) Each

### **Rental Guidelines**

- A McCann Industries Rental Agreement must be signed, and an account must be established prior to pick up or delivery.
- Rates are based on the length of the rental period, with an 8 hour day, 40 hour week, and 160 hour 4-week period. Additional hours will be billed at overtime rates. Rates and equipment are subject to change without notice. Local and state taxes may apply.
- Rental machines must be returned with a full tank of fuel, or additional fuel charges will apply.
- Lessee is responsible for daily maintenance, excessive or unusual wear and tear, and any tire or track repairs.
- Physical damage and liability insurance is required from the lessee for the equipment to protect against damage, theft or vandalism. A certificate of insurance is required prior to rental.
- Lessee will return equipment in a reasonably clean condition. Lessee will be billed for excessive clean up at posted shop rates.
- Delivery is additional to the rental rate and is quoted FOB McCann Industries. State and local permit costs are additional when required.







Addison 

Chicago

Bolingbrook • Crestwood • Mishawaka

Schererville 

Merrillville

# Illinois

# Indiana



McCannOnline.com

#### Illinois

#### Addison<sup>†</sup>

543 S. Rohlwing Rd. Addison, IL 60101 Phone: (630) 627-0000 (630) 627-8711 Fax:

#### Crestwood

4701 West 137th St. Crestwood, IL 60445 Phone: (708) 597-3110 (708) 597-9945 Fax:

#### Chicago

2350 S. Laflin St. Chicago, IL 60608 Phone: (312) 942-9200 (312) 421-3502

#### Bolingbrook\*

250 E. North Frontage Rd. Bolingbrook, IL 60440 Phone: (630) 739-7770 (630) 739-7699 Fax:

#### McHenry\*

4102 W. Crystal Lake Rd. McHenry, IL 60050 Phone: (815) 385-0420 (815) 385-2975 Fax:

#### Wauconda<sup>†</sup>

1360 N. Rand Rd. Wauconda, IL 60084 Phone: (847) 526-9444 Fax: (847) 526-9448

#### Indiana

#### Schererville\*

1133 Indianapolis Blvd. Schererville, IN 46375 Phone: (219) 865-6545 Fax: (219) 865-0269

## Mishawaka\*

14077 Esther Ave. Mishawaka, IN 46545 Phone: (574) 406-6800 Fax: (574) 404-9800

#### Merrillville

8900 Louisiana St. Merrillville, IN 46410 Phone: (219) 576-7800

## Michigan

#### Marne\*

1064 Franklin St. Marne, MI 49435 Phone: (616) 371-7250 Fax: (616) 371-7248

\*CASE authorized dealer location <sup>†</sup>CASE authorized parts location

Call us today! 630-627-0000

# **Services**

24-hour emergency service

A/C recharging

Preventative maintenance packages

CNH revolving account for parts, services, rental and accessory purchases

Concrete form rental

Delivery

Equipment rental

Extended warranties

Financial services—All makes and equipment lines GPS equipment services

Hydraulic concrete vibrator rebuilds and repairs Insurance services—Physical damage coverage Machine maintenance inspections

Oil and wear analysis

Online parts catalog

On-site field service

On-site filter programs

Parts support with a multimillion dollar inventory Rebar estimating, detailing and fabrication

Training—Safety, operating and maintenance





































































































# **Equipment**

Asphalt paving equipment

Compaction equipment

Concrete cutting and drilling equipment

Concrete handling, placing and finishing equipment

Dozers

Electric tools and accessories

Excavators

Floor grinding and polishing equipment

Hand tools

Leveling/surveying equipment

Loaders

Loader attachments

Material handling equipment

Mixers

Motor graders

Personal and safety equipment

Portable air compressors and tools

Portable lighting Pumps and generators

Skid steer loaders and attachments

# **Contractor Supplies**

Concrete forms and accessories

Rebar and wire mesh

Paving, curb & gutter and bridge products

Decorative concrete products

Concrete and masonry repair materials Epoxies and concrete treatments

Sealants, caulking and firestopping systems

Floor and deck coatings Architectural coatings

Waterproofing and damp proofing materials Vapor barriers

Fasteners and anchors

Concrete and masonry cleaners

Erosion control and drainage products

Concrete placing and finishing tools

Personal safety products Jobsite supplies